

Year group Stage 1 - Year 1-2 Christmas Craft Activity

> Supporting education

GLUE HERE

GLUE HERE

Curriculum Art



Cut-out and glue Rupert's nose to this panel

GLUE HERE



GLUE HERE



Rupert the Reindeer

A fun little Christmas craft for the whole classroom.

Simply colour-in the character and then cut-out the reindeer cube, folding along the dotted lines.

Use a Staedtler glue stick on any blue area to secure your reindeer cube.

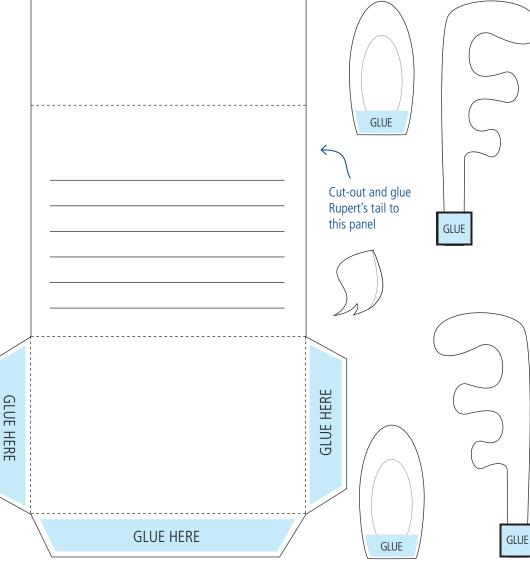
Write your Christmas message before you add the nose, tail, ears and antlers.

Key

Glue space:


GLUE

Fold line:





Say hello to Santa



Cut-out and glue Santa's moustache to this panel

GLUE HERE

GLUE HERE



GLUE HERE



GLUE HERE



Say hello to Santa

A fun little Christmas craft for the whole classroom.

Simply colour-in the character and then cut-out the Santa cube, folding along the dotted lines.

Use a **Staedtler glue stick** on any blue area to secure your Santa cube.

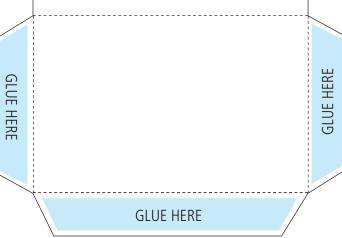
Write your Christmas message before you add the hat and moustache.

Key

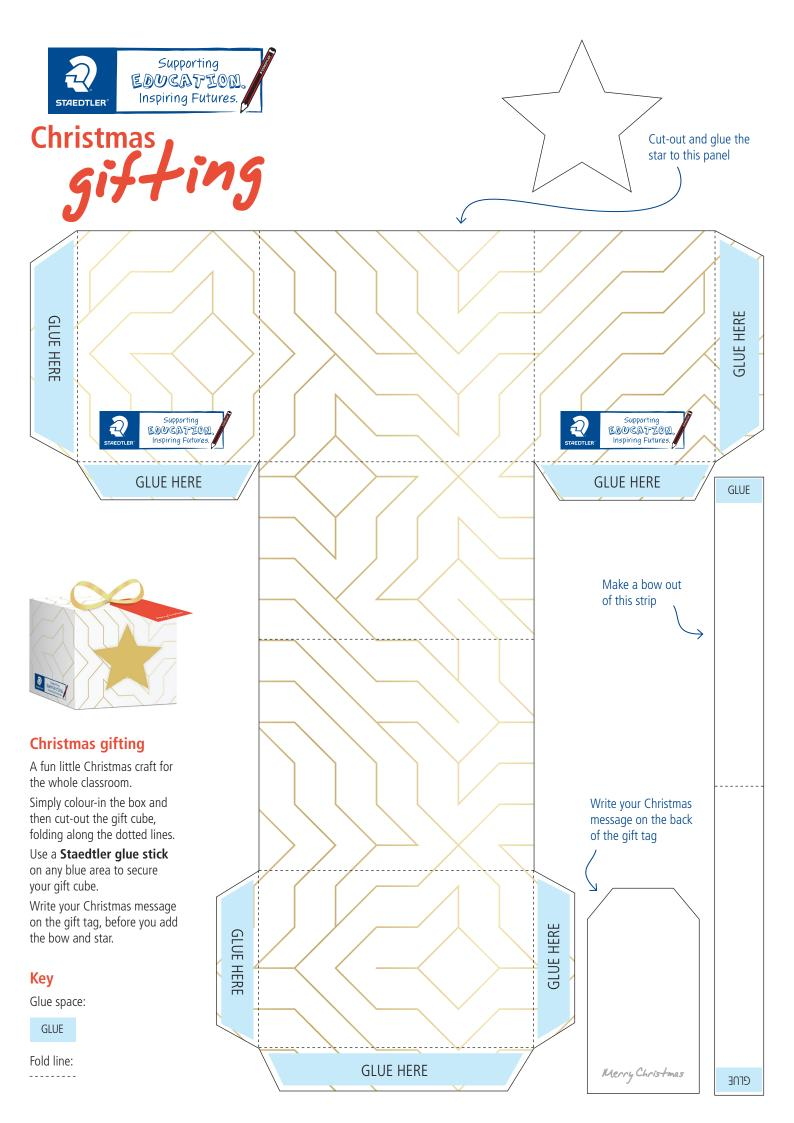
Glue space:

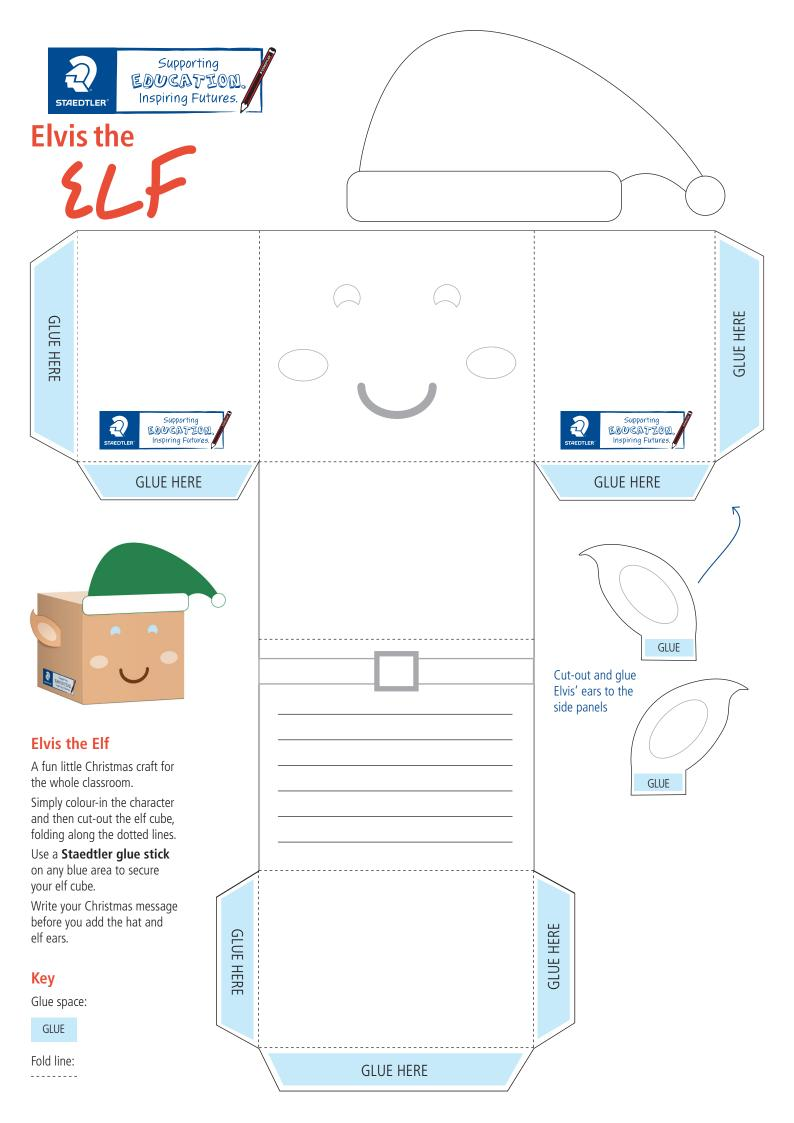
GLUE

Fold line:



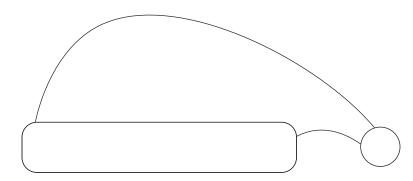
Add glue to the back of Santa's hat in the lower section








Sandy the Sandman



GLUE HERE



GLUE HERE





GLUE HERE

This is Sandy's nose

GLUE HERE



Sandy the Sandman

A fun Australian themed activity for your students.

Simply colour-in the character and then cut-out the sandman cube, folding along the dotted lines.

Use a **Staedtler glue stick** on any blue area to secure your sandman cube.

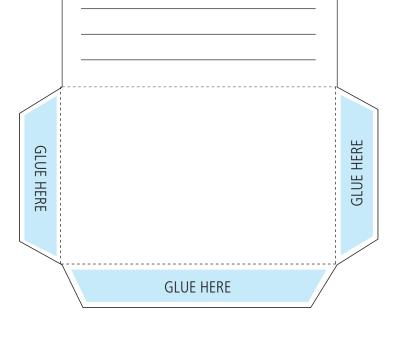
Write your Christmas message before you add the hat, nose and twig arms.

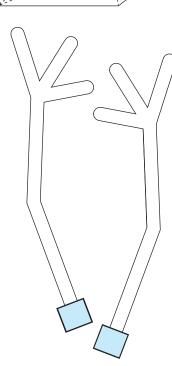
Key

Glue space:

GLUE

Fold line:





Cut-out and glue Sandy's arms to the side panels